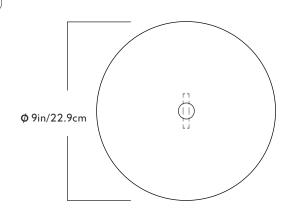
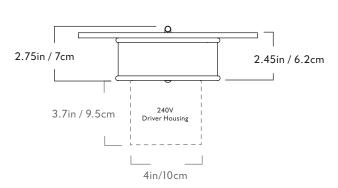
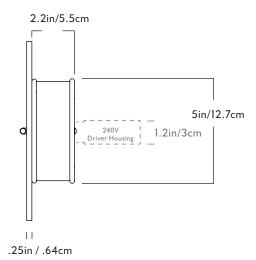
Roll & Hill







Roll&Hill

Series Sconce

Product

Pith

<u>Dimensions</u> L 9in/22.9cm x W 9in/22.9cm D 2.75in / 7cm

$\frac{\text{Weight}}{\text{3lb/1.4kg}}$

Materials

Brass, Aluminum, Terrazzo, Acrylic

Pith - Powder Coat

Finishes/Colors

Black, White, Maize, Deep Red, Evergreen, Burnt Sienna, Terra Rosa

Hardware

Available in Thumb nut and Toggle options

Driver location

120V: Driver to be installed in the wall J-box.

240V: Driver to be installed in the provided enclosure.

Fixture Mounting

Designed to be mounted on standard 4 in. Electrical Box. Two #8-32 screws included. Additional mounting hardware provided

for 240V versions.

Certifications ADA compliant UL/cUL (120V) CE (240V) UL/Outdoor wet rated

120/277V Illumination

Integrated LED Wattage: 8 W

Lumens: 350 Lumens est.

Color Temperature: 2700 K, 90+ CRI LED Lifetime: 50,000 Hours est. Dimming: 120V - TRIAC, ELV, 0-10V 277V - 0-10V only

240V Illumination

Integrated LED Wattage: 8 W

Lumens: 350 Lumens est.

Color Temperature: 2700 K, 90+ CRI LED Lifetime: 50,000 Hours est. Dimming: TRIAC, ELV or 0-10V

Driver location

Driver located in canopy

Fixture Mounting

Designed to be mounted on standard 4in. Electrical Box. Two #8-32 screws included. Additional mounting hardware provided

for 240V versions.