

The Sarus Mobile is a carefully balanced fixture, featuring two tiers of differing lengths. Each tier has one large and one small Sarus shade. Tiers scissor open when installed; arrangement is adjustable on site. Shades swivel 320° to cast light directionally.

Materials

Shades: Powder coated aluminum Frame: Plated steel Ceiling mount: Powder coated steel Drop: Plated steel

Shade Color

- Black Satin (ivory satin interior)Grey Gloss (ivory satin interior)Ivory Satin (ivory satin interior)
- White Satin (white satin interior)

Custom colors available.

Finish

- Polished Nickel
- Brushed Brass
- Oil Rubbed Bronze

Custom finishes available.

Lamping

120V: (4)T10 tubular incandescent medium base 60W max 220-240V: (4)E27 base (tubular 32mm suggested) 60W max Note: Bulbs not included. Halogen bulbs not recommended.

Wattage

240 watts max

Weight

15 lbs (6.8 kg)

Remarks

Specify drop length.
Fixed drop not adjustable on site.
Tier lengths cannot be customized.
Each tier has two shades.
Ceiling mount consistent
with shade color.
Additional weight support
recommended for junction
box installation.
Indoor use and dry locations only.

Dimensions

Tier 1: 82" (208 cm)
Tier 2: 69" (175 cm)
Ceiling mount diameter: 5" (13 cm)
Minimum overall height:
12.5" (32 cm)
Large Shade: 23" L x 3" Ø
(58 L x 8 Ø cm)
Small Shade: 18" L x 3" Ø
(46 L x 8 Ø cm)

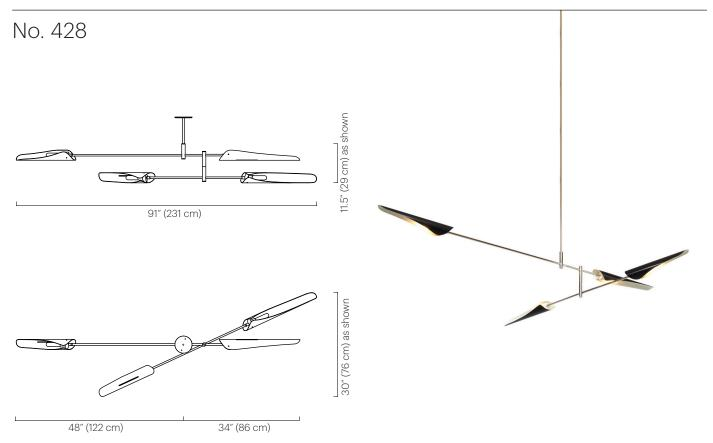




STUDIO

1818 Atlantic Ave. Brooklyn, NY 11233 212 966 3433





The Sarus Mobile is a carefully balanced fixture, featuring two tiers of differing lengths. Each tier has one large and one small Sarus shade. Tiers scissor open when installed; arrangement is adjustable on site. Shades swivel 320° to cast light directionally.

Materials

Shades: Powder coated aluminum Frame: Plated steel Ceiling mount: Powder coated steel

Drop: Plated steel

Shade Color

Black Satin (ivory satin interior)White Satin (ivory satin interior)

Finish

O Polished Nickel

Lamping 120V: (4)T10 tubular

incandescent medium base 60W max Note: Bulbs not included. Halogen bulbs not recommended.

Wattage

240 watts max

Weight

15 lbs (6.8 kg)

Remarks

Each tier has two shades.
Ceiling mount consistent
with shade color.
Additional weight support
recommended for junction
box installation.
Indoor use and dry locations only.

Dimensions

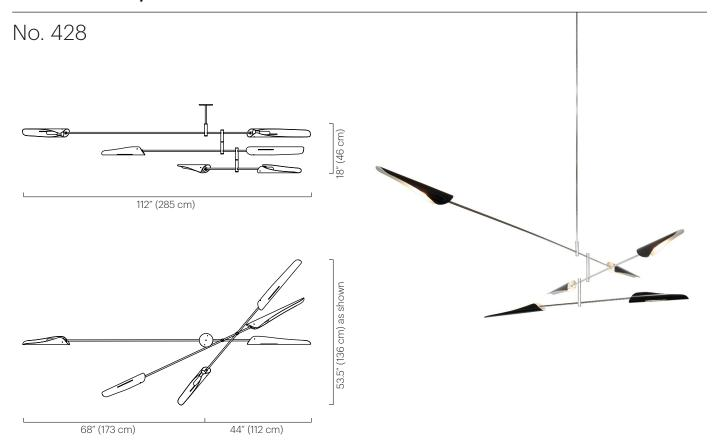
Tier 1: 82" (208 cm)
Tier 2: 69" (175 cm)
Ceiling mount diameter: 5" (13 cm)
Minimum overall height:
12.5" (32 cm)
Large Shade: 23" L x 3" Ø
(58 L x 8 Ø cm)
Small Shade: 18" L x 3" Ø
(46 L x 8 Ø cm)





1818 Atlantic Ave New York, NY 11233 212 966 3433





The Sarus Mobile is a carefully balanced fixture, featuring three tiers of differing lengths. Each tier has one large and one small Sarus shade. Tiers scissor open when installed; arrangement is adjustable on site. Shades swivel 320° to cast light directionally.

Materials

Shades: Powder coated aluminum Frame: Plated steel Ceiling mount: Powder coated steel Drop: Plated steel

Shade Color

- Black Satin (ivory satin interior)Grey Gloss (ivory satin interior)Ivory Satin (ivory satin interior)
- White Satin (white satin interior)

Custom colors available.

Finish

- Polished Nickel
- Brushed Brass
- Oil Rubbed Bronze

Custom finishes available.

Lamping

120V: (6)T10 tubular incandescent medium base 60W max 220-240-V: (6)E27 base (tubular 32mm suggested) 60W max Note: Bulbs not included. Halogen bulbs not recommended.

Wattage

360 watts max

Weight

25 lbs (11.3 kg)

Remarks

Specify drop length.
Fixed drop not adjustable on site.
Tier lengths cannot be customized.
Due to the length of tiers, a natural arc occurs on the longest tier.

Remarks continued

Each tier has two shades.
Ceiling mount consistent
with shade color.
Additional weight support
recommended for junction
box installation.
Indoor use and dry locations only.

Dimensions

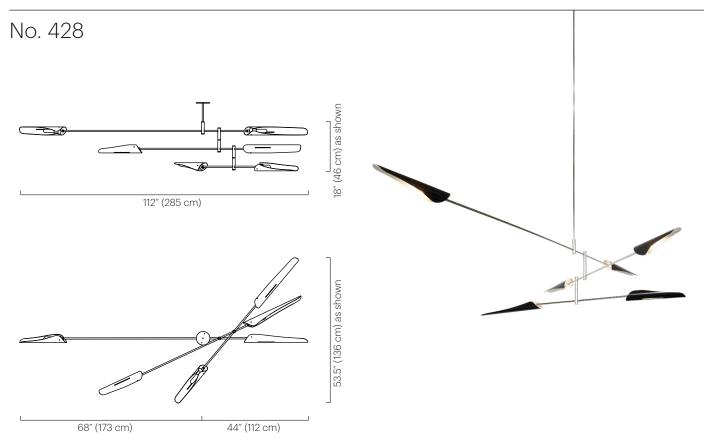
Tier 1: 112" (285 cm)
Tier 2: 82" (208 cm)
Tier 3: 69" (175 cm)
Ceiling mount diameter: 5" (13 cm)
Minimum overall height:
19" (48 cm)
Large Shade: 23" L x 3" Ø
(58 L x 8 Ø cm)
Small Shade: 18" L x 3" Ø
(46 L x 8 Ø cm)





1818 Atlantic Ave. Brooklyn, NY 11233 212 966 3433





The Sarus Mobile is a carefully balanced fixture, featuring three tiers of differing lengths. Each tier has one large and one small Sarus shade. Tiers scissor open when installed; arrangement is adjustable on site. Shades swivel 320° to cast light directionally.

Materials

Shades: Powder coated aluminum Frame: Plated steel Ceiling mount: Powder coated steel Drop: Plated steel

Shade Color

Black Satin (ivory satin interior)White Satin (ivory satin interior)

Finish

Polished Nickel

Lamping

120V: (6)T10 tubular incandescent medium base 60W max Note: Bulbs not included. Halogen bulbs not recommended.

Wattage

360 watts max

Weight

25 lbs (11.3 kg)

Remarks

Each tier has two shades.
Ceiling mount consistent
with shade color.
Additional weight support
recommended for junction
box installation.
Indoor use and dry locations only.

Dimensions

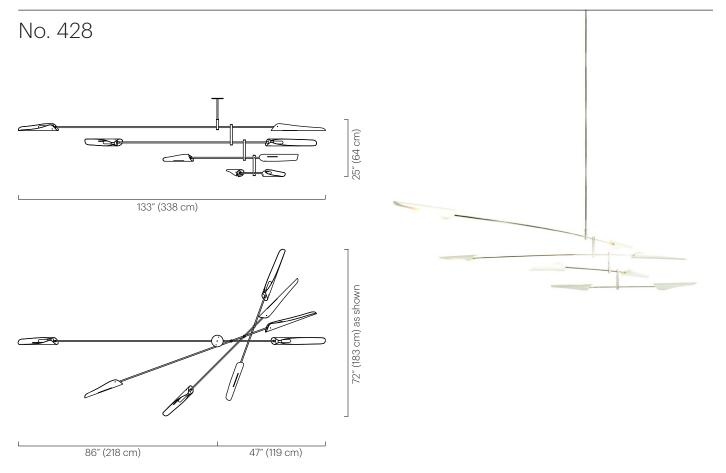
Tier 1: 112" (285 cm)
Tier 2: 82" (208 cm)
Tier 3: 69" (175 cm)
Ceiling mount diameter: 5" (13 cm)
Minimum overall height:
19" (48 cm)
Large Shade: 23" L x 3" Ø
(58 L x 8 Ø cm)
Small Shade: 18" L x 3" Ø
(46 L x 8 Ø cm)





1818 Atlantic Ave New York, NY 11233 212 966 3433





The Sarus Mobile is a carefully balanced fixture, featuring four tiers of differing lengths. Each tier has one large and one small Sarus shade. Tiers scissor open when installed; arrangement is adjustable on site. Shades swivel 320° to cast light directionally.

Materials

Shades: Powder coated aluminum Frame: Plated steel Ceiling mount: Powder coated steel Drop: Plated steel

Mount & Shade Color

- Black Satin (ivory satin interior)Grey Gloss (ivory satin interior)Ivory Satin (ivory satin interior)
- White Satin (white satin interior)

Custom colors available.

Finish

- O Polished Nickel
- Brushed Brass
- Oil Rubbed Bronze

Custom finishes available.

Lamping

120V: (8)T10 tubular incandescent medium base 60W max 220-240V: (8)E27 base (tubular 32mm suggested) 60W max Note: Bulbs not included. Halogen bulbs not recommended.

Wattage

480 watts max

Weight

35 lbs (15.8 kg)

Remarks

Specify drop length.
Fixed drop not adjustable on site.
Tier lengths cannot be customized.
Due to the length of tiers, a natural arc occurs on the two longest tiers.

Remarks continued

Each tier has two shades.
Ceiling mount consistent
with shade color.
Additional weight support
recommended for junction
box installation.
Indoor use and dry locations only.

Dimensions

Tier 1: 133" (338 cm)
Tier 2: 112" (285 cm)
Tier 3: 82" (208 cm)
Tier 4: 69" (175 cm)
Ceiling mount diameter: 5" (13 cm)
Minimum overall height:
26" (66 cm)
Large Shade: 23" L x 3" Ø
(58 L x 8 Ø cm)
Small Shade: 18" L x 3" Ø
(46 L x 8 Ø cm)





STUDIO

1818 Atlantic Ave. Brooklyn, NY 11233 212 966 3433